# Online discussion in improving argumentation skills during last decade: A review

#### Setyo Admoko<sup>1</sup>, Eka Putri Dian Nata Sari<sup>2</sup>, Eko Hariyono<sup>1</sup>, Madlazim<sup>1</sup>

<sup>1</sup>Doctoral Program of Science Education, Universitas Negeri Surabaya, Surabaya, Indonesia <sup>2</sup>Department of Physics, Faculty of Mathematics and Natural Science, Universitas Negeri Surabaya, Surabaya, Indonesia

# Article Info

#### Article history:

Received Sep 12, 2022 Revised Aug 30, 2023 Accepted Sep 14, 2023

#### Keywords:

Argumentation skills Bibliometric Online discussion Scopus VOSviewer

# ABSTRACT

This study aimed to find research trend online discussion to improve argumentation skills in education especially physics education. The method used in this research is bibliometric analysis by using VOSviewer. The data used is the Scopus database in the last 10 years. The research findings found that there are 1,447 documents that meet the predetermined criteria. The number of online discussion research increases gradually over the research period 2012-2021. The two highest sources of documents came from journals and conference proceedings and a higher percentage of citations were carried out on scientific journal. There are five trend research clusters on online discussion (4 main clusters and 1 secondary). The first cluster focuses on online discussion methods, the second cluster focuses on online discussion model, the third cluster focuses on the application of online discussions, the fourth cluster focuses on media used in online discussions, the fifth secondary cluster focuses on the goals of online discussion. The "argumentation" keyword is not included in the top 10 keywords, this shows that online discussion research has just little linked to argumentation as an indicator of the quality of online discussion. This condition creates an opportunity for further research related to online discussion in improving argumentation skills.

This is an open access article under the <u>CC BY-SA</u> license.

# CC DY SA

#### **Corresponding Author:**

Madlazim Doctoral Program of Science Education, Universitas Negeri Surabaya Lidah Wetan Street, Surabaya, East Java, 60213, Indonesia Email: madlazim@unesa.ac.id

#### 1. INTRODUCTION

The COVID-19 pandemic has changed the learning system [1]–[3]. Learning that was initially carried out face-to-face was replaced with distance learning or online [4], [5]. No exception in learning physics. The existence of this makes the learning carried out less than optimal. One of them is about interaction and communication in the online learning process [6], [7]. Communication has the meaning of a process of sending messages or information from the communicator (the person who sends the message) to the communicant (the person who receives the message) [8], [9]. Communication is one of the important things in physics learning [10], [11]. Communication is useful for explaining physics concept [12] and solving problems constructively [13]. In addition, communication is one of the goals of 21st century learning that is important to develop [14].

The communication process in the learning process can be done using the discussion method [15]–[17]. The method of discussion can be done face-to-face or online. Online discussion can be interpreted as a text-based learning activity where learning is not limited by place and time which aims to interact with each

other in discussing certain topics [18], explains that group discussion is a thought process through reasoning that can develop argumentation skills. In order to keep argumentation skills achieved, learning can be done by means of online discussions. This is supported because online discussion has been widely applied in the university context as an important part of the learning process [19]–[21]. The use of online discussion forums tends to lead students to better achievement [22]. In addition, activities with online discussion forums can improve student learning skills and the relationship between them because of the collaborative nature. In addition, in physics learning, online learning is positively correlated with learning achievement which can be seen from the ability to communicate and self-regulate [2]. Meanwhile, quality online discussions will be able to improve students conceptual understanding and argumentation skills as a key in science learning [23].

The importance of argumentation-based learning in science education has been recognized by stakeholders in the field of education in various countries [24], this is marked by: i) The increasing number of scientific argumentation research globally; ii) The trend of scientific argumentation research which moves from theoretical research to practical research to teach science argumentation skills to students; and iii) In the past two decades the teaching and learning of argumentation has emerged in education curricula in various countries as a significant educational goal, including in Indonesia [25]. Meanwhile, in the global evaluation of the Program for International Student Assessment's (PISA) argument-based questions, Indonesia's position has been in the bottom 5 for the last three period [26]–[28]. Based on this background, it is very important to research how online discussion trends in developing students' argumentation skills.

Previous review research on online discussion has conducted about student contribution in asynchronous online discussion [17], effectiveness of online discussion strategies [22], alternative discussion environments that highly needed to offer better support for asynchronous online communication [29], online discussions in online higher education [30] and developing students' critical thinking through online discussion [31]. However, there is no research related to bibliometric analysis in online discussions that relates it to argumentation skills. Bibliometric is a method of analyzing large amounts of data to determine the state of the intellectual structure and trends in emerging research fields [32]. In addition, bibliometrics can also provide a mapping visualization regarding the scope of the field being studied. Considering the importance of argumentation skills in education, this study generally aims to obtain an overview of online discussion research trends in relation to improving argumentation skills. The specific aims of this study are i) Analyzing types of documents, and year-wise distribution on the application of the online discussion for the last 10 years; ii) Analyzing Source title, subject area, and keywords in the application of online discussion for the last 10 years; iii) Analyzing authorship, cited article, institution in the application of online discussion methods for the last 10 years; iv) Analyzing productive countries that have contributed to the application of online discussion for the last 10 years; v) Analyzing the results of trend visualization in the application of online discussion in improving argumentation skills for the last 10 years; and vi) Reviewing several related articles in the application of online discussion methods in physics learning.

#### 2. RESEARCH METHOD

This research is a type of literature study using the bibliometric method. In the future, this bibliometric analysis is expected to become a valuable reference [33]–[35]. Therefore, it is important to carry out bibliometric research to get a broader perspective and how the level of relevance of content is related to bibliometric analysis [36]. The approach used in this study is a qualitative approach [22], [37]–[40]. The data used in this study are in the range of 2012-2021 which is secondary data from the Scopus database which was accessed on May, 2022. The number of documents obtained was 1447 documents. Scopus database that has been obtained, then save in the form of (.Ris) until further analysis. The stage of visualizing data to become tables, graphs, and maps using Microsoft Excel and VOSviewer application [41]–[43]. Figure 1 shows the bibliometric research flow chart [44].

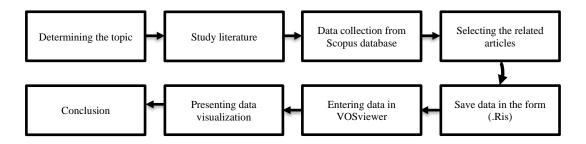


Figure 1. Research flowchart

Online discussion in improving argumentation skills during last decade: A review (Setyo Admoko)

#### 3. RESULTS AND DISCUSSION

#### 3.1. Year-wise distribution and document type

The distribution of publications regarding online discussions in the last 10 years is can be seen in Figure 2. In those 10 years, every year there is no significant increase in the number of publications produced. This can be seen from the number of publications produced which increases and decreases in certain years. The most publications were in 2020 (187 publications) and the least in 2012 (100 publications). Meanwhile, the distribution of the top 100 articles in the last 10 years is different from Figure 2. As displayed in Figure 3, the distribution of the top 100 articles from 2012-2020 tends to experience a significant decline. The decrease in the number of publications each year is due to the existence of the year affecting the number of citations obtained. Thus, the longer the publication time, the greater the number of citations to reach the top 100 citations. In addition, the top citation of articles throughout the year is also influenced by the quality of the authors [23]. The highest number of publication distributions occurred in 2012 (20 publications) and the least in 2021 (0 publications).

There are several types of published documents between 2012-2021 as shown in Figure 4. A total of 1,447 documents that existed for 10 years consisted of 10 types of documents. From the figure, it can be seen that 59.9% were dominated by articles, then conference papers (29.7%), book chapters (5.3%), and other types of documents (5.1%). In the top 100 articles in Figure 5, there are fewer types of documents compared to Figure 4, which are five types of documents. Similar to Figure 4 where the types of documents are dominated by articles (82%), then conference papers (12%), and other documents (6%). So, from Figure 4 and Figure 5, it can be concluded that articles and conference papers are the dominant types of documents used. This is in accordance with research [36] that articles dominate the number of existing publications.

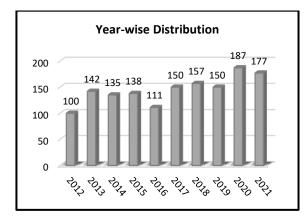


Figure 2. Year wise distribution graph on online discussion

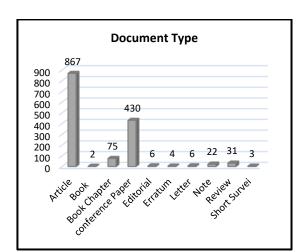


Figure 4. Document type graph on online discussion

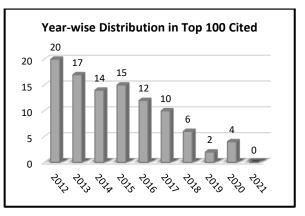


Figure 3. Year-wise distribution graph on top 100 cited online discussion

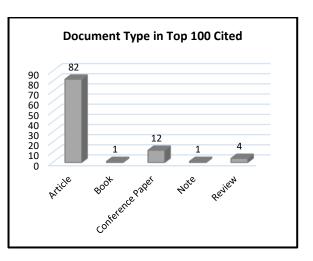


Figure 5. Document type graph on top 100 cited online discussion

#### 3.2. Source title, subject area, and keywords

Table 1 shows the top 10 source title online discussions in the 2012-2021 timeframe. The source title that contributed the most to online discussion research was Lecture Notes in Computer Science Including Subseries Lecture Notes in Artificial Intelligence and Lecture Notes in Biofarma with 36 documents. Meanwhile, the subject area shown in Table 2 is dominated by social sciences (848). Table 3 shows the keywords used in the last 10 years, social networking being the most widely used keyword, with 416. The keyword physics learning, or argumentation is not included in the top 10 keywords, so it can be used as an opportunity to conduct research on online discussion in physics learning to improve students' argumentation skills.

Г	Table.1	Тор	10	source	titles	of	online	discuss	sion	in	the	last	10	years	

1Lecture Notes in Computer Science Including Subseries Lecture Notes in Artificial Intelligence and Lecture Notes in Biofarma362ACM International Conference Proceeding Series333Computers And Education274Ceur Workshop Proceedings165Computer and Human Behavior166Computer Supported Collaborative Learning Conference15
2ACM International Conference Proceeding Series333Computers And Education274Ceur Workshop Proceedings165Computer and Human Behavior166Computer Supported Collaborative Learning Conference15
3Computers And Education274Ceur Workshop Proceedings165Computer and Human Behavior166Computer Supported Collaborative Learning Conference15
4Ceur Workshop Proceedings165Computer and Human Behavior166Computer Supported Collaborative Learning Conference15
5Computer and Human Behavior166Computer Supported Collaborative Learning Conference15
6 Computer Supported Collaborative Learning Conference 15
7 Proceedings of Annual Hawaii International Conferences on System Sciences 15
8 Online Learning Journal 14
9 British Journal of Educational Technology 12
10 ASEE Annual Conference and Exposition Conference Proceedings 10

Table 2. Top 10 subject area of online discussion

No	Subject area	Total
1	Social Sciences	848
2	Computer Science	655
3	Medicine	163
4	Art and Humanities	160
5	Engineering	132
6	Psychology	93
7	Mathematics	77
8	Business, Management, and Accounting	49
9	Decision Sciences	47
10	Nursing	38

T 11 0		10	1	1	c	1.	1.	•
Table 3.	lion	10	L'AN	word	ot.	online	dicci	ICCION
raute 5.	100	10	LC.	y woru	O1	omme	uiset	ission

No	Keyword	Total
1	Social networking (Online)	416
2	Online discussion	343
3	Human	220
4	Student	193
5	E-learning	180
6	Humans	178
7	Online discussion	153
8	Internet	128
9	Article	124
10	Social media	120

#### **3.3.** Author, cited article, and institution

Table 4 shows the authors who contributed to online discussion research over the last 10 years. In online discussions, the author who has contributed the most to online discussions in the last 10 years is Wise, with 15 documents. The other top 10 authors in full are Hou, Kim, Wu, Gasevic, Ito, Olfman, Chiu, Gasevic, and Rolim as presented in Table 4.

Table 5 shows the top 10 cited articles [45]–[54], articles written by Alessandro Bessi and Emilio Ferara received 397 citations. While at the institution, Simon Fraser University had the most documents with 25. Then followed by the University of Southern California (19), Monash University (18), Huazhong Normal University (16) and others as presented in Table 6. In the data, the contribution of Indonesian institutions to online discussion research both in general and in physics learning is still very low. Thus, it provides a great opportunity to conduct this research topic.

Table 4. Top 10 productive authors graph of online discussion during 2012-2021

	8-11-11-11-11-11-11-11-11-11-11-11-11-11	
No.	Author	Total
1	Wise	15
2	Hou	14
3	Kim	11
4	Wu	11
5	Gasevic	8
6	Ito	8
7	Olfman	8
8	Chiu	7
9	Gasevic	7
10	Rolim	7

No	Ref.	Cited	Table 5. Top 10 articles of online discuss Findings	Recommendations
1	[45]	397	The results obtained are that the existence of these bots affects the process of the 2016 US presidential election. From these results it is found that most bot users may be humans as much as one-fifth of the total. In addition, the presence of social media bots can also have a negative impact on political discussion and can potentially change public opinion and adversely affect the integrity of the presidential election.	Long period of time. Although in this study bot behavior developed within 1 month, it would be better if the research was carried out longer. In addition, the research subject is not only a debate about politics but can also be developed in the educational aspect. Regarding bots, there needs to be development so that the data obtained becomes more accurate.
2	[46]	209	This research was conducted using a longitudinal analysis of online discussions using a predictive model. This study can analyze a person's trolling behavior. The results obtained, trolling behavior both together and individually can be influenced by the	Differentiating different types of users which will eventually lead to trolling. The point is, it can be distinguished whether the trolling is innate, or only appears at certain times. In addition, it is also necessary to develop tools that can detect trolling
3	[47]	173	mood and context of the discussion. The comment rate on the Washington Post website is worse and disrespectful than the comments on the Washington DC Facebook. This can be caused by the use of profiles. The Washington Post website does not contain a profile of a person who left a comment, so they are free to post any comments. Unlike the Facebook Washington Post where each comment has a profile for each account so that the writing of impolite comments is less.	behavior appropriately and can support the research. This research can be developed by comparing 3 or more different social media platforms such as Instagram, Twitter, and Line. That way, more comparisons can be obtained regarding the level of politeness of social media users and online discussions on social media.
4	[48]	166	A lot of fake news is circulating in the community, both political issues and others. The existence of this fake news can have a negative impact on social media users.	Suggestions for further research are 1) provide solutions or countermeasures to avoid fake news, 2, develop fake news detection methods so that they are more sophisticated and can detect precisely and accurately, 3) provide a comparison of the number of fake news circulating on each social media.
5	[49]	157	Persuasion arguments can be detected by interesting interaction patterns such as entry-order and exchange rate back and forth which then compares similar counterarguments with the same opinion. This study also shows that the factors that play an important role are language and expression when carrying out the persuasing argument.	Suggestions for further researchers are 1) to develop detection of interaction patterns related to persuasion arguments, 2) to expand the factors that influence persuasion arguments.
6	[50]	155	persuasive argument. The results of this study found that online communication has a significant influence on citizen involvement in politics. Meanwhile, offline participation is more focused on the use of news, political orientation, and sociodemographic. Of the two ways of discussing, online discussion has a positive impact on online participation. This is due to the consistency of the participation argument.	It can be carried out in different areas of discussion for example regarding education, socio-culture, and economics. In addition, the use of online media can also be more diverse.
7	[51]	154	This study discusses the influence of news on the level of participation and interactivity. In addition, this study also discusses the theoretical, normative, and practical implications of the findings obtained. The results of this study indicate that online news can	There are several suggestions for further research namely 1) increasing the research time in a longe period of time, 2) adding different types of online newspapers so that the discussion of news becomes wider.
8	[52]	145	affect the interaction and activeness of participation. This study discusses three characteristics of antisocial behavior in online discussion communities, namely 1) users tend to focus, post, and respond to other users, 2) users become less tolerant in society when they are blocked from the community, 3) community feedback that is the back market action is a back and a set of the s	For further research, it can focus on how to overcome antisocial behavior. In addition, it can be used as a comparison of antisocial properties through online discussions with face-to-face discussions.
9	[53]	136	that is too harsh makes antisocial behavior worse. This study discusses the effect of social support on the experience of childbearing to girls in order to prevent postpartum depression. The results obtained are that social support groups have a positive influence on postpartum women's emotions. This is because the group provides information, encouragement, and hope for women who experience postpartum depression.	Suggestions for further research is to investigate wha if the woman childbearing to a boy, as well as expand the reach of the online support groups to be researched.
10	[54]	115	The results obtained are that there is a positive relationship when teaching by linking social attendance with academic performance. This is indicated by the increased interaction between students which becomes more meaningful. In addition, early detection of student failure in the course can be known through social attendance indicators.	Focusing on online learning models to assess their implementation. Research in a larger scope is urgently needed in teaching and learning research.

raon	0. Top to institution of online discussion in the la	ist to years
No	Institution	Total
1	Simon Fraser University	25
2	University of Southern California	19
3	Monash University	18
4	Huazhong Normal University	16
5	Arizona State University	15
6	National Central University	15
7	National Taiwan University of Science and Technology	15
8	Tampere University	14
9	Information Sciences Institute	14
10	University of Georgia	14

#### Table 6. Top 10 institution of online discussion in the last 10 years

#### **3.4.** Productive countries

Analysis of productive countries was based on the number of papers produced by countries in 100 top citations. The first position was occupied by the United States with 48 documents, followed by Canada with 12 documents, United Kingdom with 9 documents, Taiwan with 5 documents, Australia with 4 documents, Germany with 3 documents, China, Hong Kong, and Israel with 2 documents. The ranking order of productive countries is an indicator that shows the level of research development in the field of online discussion in a country.

#### 3.5. Visualization of online trend discussion

Figure 6 shows the results of the author's visualization over the last 10 years using VOSviewer. There are seven authors who contributed greatly to online discussion research, namely Wise, Kim, Chen, Olfman, Gašević, Hou, and Lee. Based on the visualization of VOSviewer, there are several research collaborations groups, but collaboration between groups only occurs in certain parts.

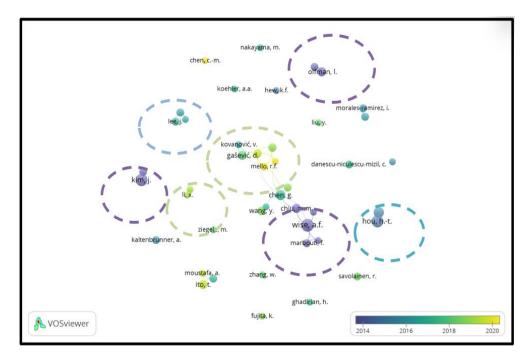


Figure 6. Visualization author online discussion during 2012-2021

In visualization, there are 461 relevant keywords. Based on Table 7, the most keywords are human with occurrence 220 and total link strength 2761, then in second place is social networking (online) with occurrences 416 and total link strength 2743. Then, it was followed by online discussion as many as 343 and 1939; articles as many as 124 and 1689; internet 128 and 1594; students with 193 and 1514; e-learning with 182 and 1328; education with 90 and 1052; social media with 120 and 998.

Keyword	Occurrences	Total link strength
Human	220	2761
Social Networking (Online)	416	2743
Online Discussion	343	1939
Article	124	1689
Internet	128	1594
Student	193	1514
E-learning	182	1328
Education	90	1052
Social Media	120	998
Psychology	61	955

Table 7. Keyword, occurrences, total link strength of online discussion in the last 10 years

Figure 7 shows the results of trend visualization online discussion in the last ten years. The results obtained are that there are five clusters (4 main clusters and 1 secondary) in the image. Colors and circles that are getting clearer and bigger indicate that there are more links between one keyword and another [55]. The first red cluster with 27 items, this cluster focuses on online discussion methods such as argumentation, asynchronous discussion, collaborative learning, communities of practice, critical thinking, discussion, and others. This is in accordance with [56]–[58] which explain that there is a link between online discussion and argumentation skills. The visualization results show that there is a relationship between online discussion and critical thinking. This is in accordance with research [59] which shows that the use of online learning can improve students critical thinking skill and the quality of online discussions can be evaluated by critical thinking criteria [60]. The second green cluster (24 items) focuses on online discussion model subjects such as human, student, internet, and others. The third blue cluster (18 items) focuses on the application of online discussions such as artificial intelligence, discussion threads, learning systems, social networking (online), and others. The fourth cluster is yellow (12 items) which focuses on media used in online discussions such as mobile devices, e-learning, and online teaching. The use of e-learning in the form of virtual laboratories can be used as an alternative to improve students experience and scientific argumentation skill [61], [62]. In addition, the use of technology for virtual learning also has an impact on online learning [63]. The fifth cluster is purple (9 items) which focuses on the goals of online discussion such as problem solving, collaboration, online support, and others.

Meanwhile, Gao, Zhang, and Franklin [29] with a different method found four topics of future research trends in asynchronous online discussions, namely i) Exploring new environments that support varied goals of learning; ii) Integrating emerging technologies to address the constraints of current environments; iii) Designing multifunctional environments to facilitate complex learning; and iv) Developing appropriate instructional activities and strategies for these environments. If we compare the findings of the five trend topics of this research with the four trend topics of research by Gao, it appears that in general they both have the same trend but differ in the use of the terms. The small difference is that Gao places more emphasis on a learning environment that supports learning goals and complex learning activities in online discussions.

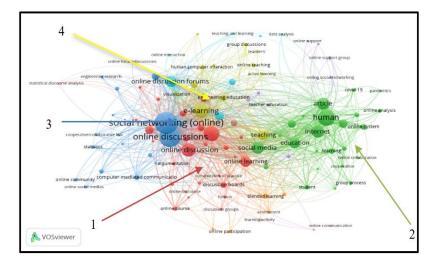
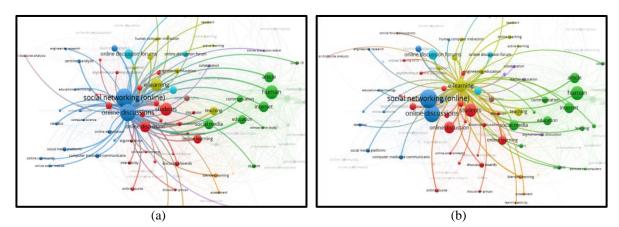


Figure 7. Visualization of online discussion

Figure 8 shows the visualization relation variable, Figure 8 (a) shows specifically the relationship between keywords. It can be seen that online discussion is related to e-learning, student, argumentation, communication, internet, and others. Figure 8 (b) shows the visualization of e-learning keywords. E-learning keywords focus on education, teaching, online learning, human, and internet. Figure 8 (c) shows the results of visualizing the keyword education. These keywords focus on active learning, discussion, social media, blended learning, and others. Figure 8 (d) shows the keyword communication focuses on interactivity, discussion boards, distance education, and social networks. Lastly, the visualization of argumentation keywords is shown in Figure 9. Argumentation is related to problem solving, online discussion, social networking (online), visualization, scaffolding and others. This is in line with previous research, that the use of argumentation-based interactive web in online discussion classes can significantly improve reasoning ability [33], argumentation skills are also needed in online discussions and debates [34].

Based on Figure 9, it is known that online discussion is more related to online learning or distance learning. However, there are only few "argumentation" keywords related to "online discussions". The "argumentation" keywords related to other keywords like "online deliberation", "interactivity", "visualization", and "problem solving". From this relationship, argumentation skills are the key in problem solving. Where problem solving is carried out through online discussions, it requires the active interaction of all group members involved. This is in line with what Iordanou said that argumentation skills are very well developed in learning that applies the context of science to social life or socio-science issues [64]. Meanwhile, argumentation and collaborative discourse are frequently thought to promote conceptual understanding and deeper learning of content and make learning gains more permanent [65]. From the discussion, it can be seen how important argumentation is in education. However, the "argumentation" keyword is not included in the top 10 keywords, this shows that online discussion research has just little linked to argumentation as an indicator of the quality of online discussion. This creates an opportunity for further research related to online discussion in improving argumentation skills.



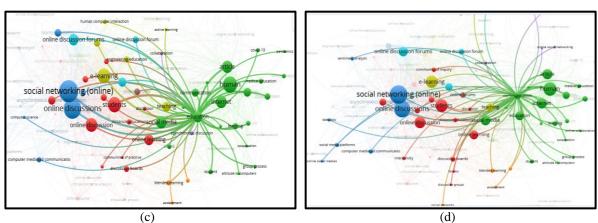


Figure 8. Visualization relation variable of (a) online discussion, (b) e-learning, (c) education, and (d) communication

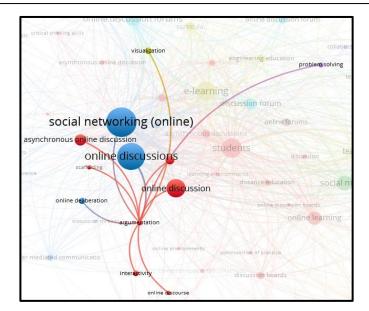


Figure 9. Visualization of argumentation

### **3.6.** Review of the top 5 online discussion article in physics learning

The review was conducted based subject related with the author department (physics education) on the top 5 publications cited as impactful studies on online discussion research during the last ten years. Each article was analyzed based on the findings and recommend in the article. Table 8 show the result review top 5 articles on online discussion in physics learning.

T 11 0 D '	<b>-</b> 1	1. 1.	• •	1 • 1 •
Table 8. Review top	h articles on	i online disci	18810n 1n	nhysics learning
	5 uncles on	i onnie uiset	ission m	physics icuming

Ref.	Cited	Findings	Recommendations
[66]	34	This study shows that students engage in high-level online discussions and will provide answers to each question. This will increase the understanding of the concept. On the other hand, students with low levels of online discussion can be seen from the lack of answering questions from their friends.	The period of time used in research can be extended so that the increase in understanding of concepts can be more visible, in addition, the number of students can be increased so that the data obtained is more accurate. The material in the research can be developed using other physics courses.
[67]	22	This research compares traditional (face-to-face) learning methods with online physics learning. It was found that students who participated in online learning more often opened material than students with traditional learning methods. In addition, students who participate in online learning more often contribute and express opinions during class. So, it can be concluded that online learning provides better benefits than traditional learning.	This research can be developed by using learning media that can support student discussion activities. In addition, this research can also be developed by applying a certain learning model.
[68]	7	This research introduces a website, namely VIA (Virtual Institute of Astroparticle as a new platform for discussing physics. The website shows that this website can support participation in a conference or meeting. In addition, this website can reach all over the world thereby increasing the number of participation of participants with questions about physics without being limited by time and place	This platform supports a particular conference or community in physics discovery that discusses astroparticle physics. Suggestions for further research is to develop a platform to discuss physics, especially for students. Topics or materials that can be discussed can also be more diverse.
[69]	5	This study concludes that interactions in the e-learning process learning is low. This is evidenced by the percentage of interaction between students by 14%, interaction between student-material by 38%, and interaction between students and teachers by 25%.	Further research can be developed using certain learning methods that can lead to good interactions between students and teachers. The number of samples used needs to be increased as well as the need for the use of learning media.
[70]	3	This study develops a platform to measure the emotional level of students when learning takes place for 1 semester. The results obtained indicate that there is no significant change to the emotional level of students. This allows for real-time monitoring of emotional levels in the classroom.	Further research can be done by combining several platforms so that we can find out the comparison of each platform used. In addition, the addition of text is also needed to add insight and discussion activities.

#### 4. CONCLUSION

The result of the study found that the number of online discussion research increases gradually over the research period 2012-2021. The top 10 keywords used were human, social networking, online discussion, article, internet, student, e-learning, education, social media and psychology. The "argumentation" keyword is not included in the top 10 keywords, this shows that online discussion research has not linked argumentation as an indicator of the quality of online discussion. This creates an opportunity for further research related to online discussion in improving argumentation skills. There are five trend research clusters on online discussion (4 main clusters and 1 secondary). The first cluster focuses on online discussion methods such as argumentation, asynchronous discussion, collaborative learning, communities of practice, critical thinking, discussion, and others. The second cluster focuses on online discussion model subjects such as human, student, internet, and others. The third cluster focuses on the application of online discussions such as artificial intelligence, discussion threads, learning systems, social networking (online), and others. The fourth cluster focuses on media used in online discussions such as mobile devices, e-learning, online teaching, and others. The fifth secondary cluster focuses on the goals of online discussion such as problem solving, collaboration, online support, and others. The results of the review of the top 5 articles related to online discussions in physics learning discuss learning progress, comparisons different type of online discussions, and the use of media in the online discussion process in physics learning.

The results will be useful for further researchers who will conduct research related to online discussions as a basis for knowledge and initial perspectives Based on the findings of online discussion research trends, online discussions in learning are more likely to be associated with social aspects of learning in general but have not focused on the quality of good online discussions. Research that focuses on the quality of online discussions will tend to reveal variables related to critical thinking, argumentation, and fact-based claim verification. This finding brings an opportunity to conduct further research on how to carry out quality online discussion learning based on critical thinking skills and argumentation skills.

#### ACKNOWLEDGEMENTS

The authors would like to thank the Kementerian Pendidikan, Kebudayaan, Riset, dan Teknologi (KemdikbudRistek) which has provided funding for this research. This research was supported by DRPTM-KemdikbudRistek Indonesia through the scheme *Penelitian Disertasi Doktor* 2022 with contract number: 126/E5/PG.02.00.PT/2022 and SPK: 29573/UN38.9/LK.04.00/2022.

#### REFERENCES

- Z. Armoed, "The Covid-19 Pandemic: Online Teaching and Learning at Higher Education Institutes," *IOP Conference Series: Earth and Environmental Science*, vol. 654, no. 1, pp. 1–7, 2021, doi: 10.1088/1755-1315/654/1/012026.
- [2] P. Klein *et al.*, "Studying physics during the COVID-19 pandemic: Student assessments of learning achievement, perceived effectiveness of online recitations, and online laboratories," *Physical Review Physics Education Research*, vol. 17, no. 1, pp. 1–11, 2021, doi: 10.1103/PhysRevPhysEducRes.17.010117.
- [3] M. B. N. Wajdi, I. Kuswandi, U. Al Faruq, Z. Zulhijra, K. Khairudin, and K. Khoiriyah, "Education Policy Overcome Coronavirus, A Study of Indonesians," *EDUTEC: Journal of Education and Technology*, vol. 3, no. 2, pp. 96–106, 2020, doi: 10.29062/edu.v3i2.42.
- [4] N. Dietrich *et al.*, "Attempts, successes, and failures of distance learning in the time of covid-19," *Journal of Chemical Education*, vol. 97, no. 9, pp. 2448–2457, 2020, doi: 10.1021/acs.jchemed.0c00717.
- [5] T. Gonzalez *et al.*, "Influence of COVID-19 confinement on students' performance in higher education," *PLoS ONE*, vol. 15, no. 10 October, pp. 1–23, 2020, doi: 10.1371/journal.pone.0239490.
- [6] M. Azmat and A. Ahmad, "Lack of Social Interaction in Online Classes During COVID-19," Journal of Materials and Environmental Science, vol. 13, no. 2, pp. 185–196, 2022.
- [7] C. Saxena, H. Baber, and P. Kumar, "Examining the Moderating Effect of Perceived Benefits of Maintaining Social Distance on E-learning Quality During COVID-19 Pandemic," *Journal of Educational Technology Systems*, vol. 49, no. 4, pp. 532–554, 2021, doi: 10.1177/0047239520977798.
- [8] T. Minarni, Y. Ludang, and Y. Erlina, "Persuasive and Educative Communication for the Prevention of Forest and Land Fires in Central Kalimantan," *International Journal of Management*, vol. 11, no. 6, pp. 191–202, 2020, doi: 10.34218/IJM.11.6.2020.018.
- [9] S. Subandi, C. Choirudin, M. Mahmudi, N. Nizaruddin, and H. Hermanita, "Building interactive communication with Google Classroom," *International Journal of Engineering and Technology*, vol. 7, no. 2, Special issue 13, pp. 460–463, 2018, doi: 10.14419/ijet.v7i2.13.18141.
- [10] E. Erwin, N. Y. Rustaman, H. Firman, and T. R. Ramalis, "Profile of the prospective teachers response to the development of scientific communication skills through physics learning," *Journal of Physics: Conference Series*, vol. 1157, no. 3, 2019, doi: 10.1088/1742-6596/1157/3/032040.
- [11] E. A. Patriot, A. Suhandi, and D. T. Chandra, "Optimize scientific communication skills on work and energy concept with implementation of interactive conceptual instruction and multi representation approach," *Journal of Physics: Conference Series*, vol. 1013, no. 1, 2018, doi: 10.1088/1742-6596/1013/1/012029.
- [12] J. Siswanto, B. Prahani, and I. Suminar, "Supporting Scientific Communication Skills with Multiple Representations: Learning Physics in the Covid-19 Pandemic," SSRN Electronic Journal, pp. 1–8, 2021, doi: 10.2139/ssrn.3865809.
- [13] F. Yusuf and E. Adeoye, "Developing Critical Thinking and Communication Skills in Students: Implications for Practice in Education," *African Research Review*, vol. 6, no. 1, pp. 311–324, 2012, doi: 10.4314/afrrev.v6i1.26.

- [14] L. Donovan, T. D. Green, and C. Mason, "Examining the 21st century classroom: Developing an innovation configuration map," *Journal of Educational Computing Research*, vol. 50, no. 2, pp. 161–178, 2014, doi: 10.2190/EC.50.2.a.
- [15] F. Martin and D. U. Bolliger, "Engagement matters: Student perceptions on the importance of engagement strategies in the online learning environment," *Online Learning Journal*, vol. 22, no. 1, pp. 205–222, 2018, doi: 10.24059/olj.v22i1.1092.
- [16] M. Pedaste et al., "Phases of inquiry-based learning: Definitions and the inquiry cycle," Educational Research Review, vol. 14, pp. 47–61, 2015, doi: 10.1016/j.edurev.2015.02.003.
- [17] K. F. Hew, W. S. Cheung, and C. S. L. Ng, "Student contribution in asynchronous online discussion: A review of the research and empirical exploration," *Instructional Science*, vol. 38, no. 6, pp. 571–606, 2010, doi: 10.1007/s11251-008-9087-0.
- [18] J. Osborne, "Arguing to learn in science: The role of collaborative, critical discourse," Science, vol. 328, no. 5977, pp. 463–466, 2010, doi: 10.1126/science.1183944.
- [19] M. N. Aljeraisy, H. Mohammad, A. Fayyoumi, and W. Alrashideh, "Web 2.0 in education: The impact of discussion board on student performance and satisfaction," *Turkish Online Journal of Educational Technology*, vol. 14, no. 2, pp. 247–259, 2015, [Online]. Available: https://www.learntechlib.org/p/160585.
- [20] C. D. Boyette, R. E. Hoagland, and K. C. Stetina, "Efficacy Improvement of a Bioherbicidal Fungus Using a Formulation-Based Approach," *American Journal of Plant Sciences*, vol. 07, no. 16, pp. 2349–2358, 2016, doi: 10.4236/ajps.2016.716206.
- [21] P. He, "Evaluating students online discussion performance by using social network analysis," Proceedings of the 9th International Conference on Information Technology, ITNG 2012, 2012, pp. 854–855, doi: 10.1109/ITNG.2012.72.
- [22] A. Darabi, X. Liang, R. Suryavanshi, and H. Yurekli, "Effectiveness of Online Discussion Strategies: A Meta-Analysis," *American Journal of Distance Education*, vol. 27, no. 4, pp. 228–241, 2013, doi: 10.1080/08923647.2013.837651.
- [23] P. K. Murphy *et al.*, "Fostering high school students' conceptual understanding and argumentation performance in science through Quality Talk discussions," *Science Education*, vol. 102, no. 6, pp. 1239–1264, 2018, doi: 10.1002/sce.21471.
- [24] S. Erduran and M. P. Jiménez-Aleixandre, Argumentation in science education. Springer, 2008.
- [25] S. Admoko, M. N. Rodliyatul, E. Hariyono, and M. Madlazim, "Bibliometric Profile of Science Education Research on Argumentation and the Contribution of Indonesia," in *International Joint Conference on Science and Engineering 2021 (IJCSE 2021)*, 2021, pp. 502–509, doi: 10.2991/aer.k.211215.085.
- [26] Organisation for Economic Co-operation and Development (OECD), PISA 2012 Results in Focus: What 15-year-olds know and what they can do with what they know. OECD Publishing, 2012. [Online]. Available: https://www.oecd.org/pisa/keyfindings/pisa-2012-results-overview.pdf.
- [27] Organisation for Economic Co-operation and Development (OECD), *Results from PISA 2015. Country Note: Indonesia.* OECD Publishing, 2016. [Online]. Available: https://www.oecd.org/pisa/PISA-2015-Indonesia.pdf.
- [28] Organisation for Economic Co-operation and Development (OECD), PISA 2018 Results (Volume II): Where All Students Can Succeed. PISA, OECD Publishing, Paris, 2019.
- [29] F. Gao, T. Zhang, and T. Franklin, "Designing asynchronous online discussion environments: Recent progress and possible future directions," *British Journal of Educational Technology*, vol. 44, no. 3, pp. 469–483, 2013, doi: https://doi.org/10.1111/j.1467-8535.2012.01330.x.
- [30] S. Fehrman and S. L. Watson, "A systematic review of asynchronous online discussions in online higher education," American Journal of Distance Education, vol. 35, no. 3, pp. 200–213, 2021, doi: https://doi.org/10.1080/08923647.2020.1858705.
- [31] S. Y. Foo and C. L. Quek, "Developing Students' Critical Thinking through Asynchronous Online Discussions: A Literature Review," *Malaysian Online Journal of Educational Technology*, vol. 7, no. 2, pp. 37–58, 2019, doi: http://dx.doi.org/10.17220/mojet.2019.02.003.
- [32] N. Donthu, S. Kumar, D. Mukherjee, N. Pandey, and W. M. Lim, "How to conduct a bibliometric analysis: An overview and guidelines," *Journal of Business Research*, vol. 133, pp. 285–296, 2021, doi: https://doi.org/10.1016/j.jbusres.2021.04.070.
- [33] H. Chen and Y. S. Ho, "Highly cited articles in biomass research: A bibliometric analysis," *Renewable and Sustainable Energy Reviews*, vol. 49, pp. 12–20, 2015, doi: 10.1016/j.rser.2015.04.060.
- [34] L. Yang, T. Sun, and Y. Liu, "A bibliometric investigation of flipped classroom research during 2000-2015," *International Journal of Emerging Technologies in Learning (IJET)*, vol. 12, no. 06, pp. 178–186, 2017, doi: https://doi.org/10.3991/ijet.v12i06.7095.
- [35] A. Kulakli and V. Osmanaj, "Global research on big data in relation with artificial intelligence (A bibliometric study: 2008-2019)," *International Journal of Online and Biomedical Engineering (iJOE)*, vol. 16, no. 02, pp. 31–46, 2020, doi: https://doi.org/10.3991/ijoe.v16i02.12617.
- [36] N. Suprapto et al., "Research trend on TPACK through bibliometric analysis (2015-2019)," International Journal of Evaluation and Research in Education (IJERE), vol. 10, no. 4, pp. 1375–1385, 2021, doi: 10.11591/ijere.v10i4.22062.
- [37] F. J. Agbo, S. S. Oyelere, J. Suhonen, and M. Tukiainen, "Scientific production and thematic breakthroughs in smart learning environments: a bibliometric analysis," *Smart Learning Environments*, vol. 8, no. 1, pp. 1–25, 2021, doi: 10.1186/s40561-020-00145-4.
- [38] S. H. Zyoud, "The Arab region's contribution to global COVID-19 research: Bibliometric and visualization analysis," *Globalization and Health*, vol. 17, no. 1, pp. 1–10, 2021, doi: 10.1186/s12992-021-00690-8.
- [39] P. T. Pham et al., "Learning management system in developing countries: A bibliometric analysis between 2005 and 2020," European Journal of Educational Research, vol. 11, no. 3, pp. 1363–1377, 2022, doi: https://doi.org/10.12973/eu-jer.11.3.1363.
- [40] M. N. R. Jauhariyah et al., "Scientific Research Trend on Creativity in Physics Learning," Proceedings of the International Joint Conference on Science and Engineering 2021 (IJCSE 2021), 2021, pp. 560–567, doi: 10.2991/aer.k.211215.095.
- [41] E. A. Yanuarti and N. Suprapto, "Ten Years of Research on History of Science (Physics): A Bibliometric Analysis," *Studies in Philosophy of Science and Education*, vol. 2, no. 1, pp. 7–16, 2021, doi: 10.46627/sipose.v2i1.66.
- [42] J. J. Galán, R. A. Carrasco, and A. Latorre, "Military Applications of Machine Learning: A Bibliometric Perspective," *Mathematics*, vol. 10, no. 9, 2022, doi: 10.3390/math10091397.
- [43] N. S. Mani, M. A. Cawley, A. Dodd, and B. E. Hayes, "Applying Bibliometrics to Examine Research Output and Highlight Collaboration," in *Handbook of Research on Academic Libraries as Partners in Data Science Ecosystems*, IGI Global, 2022, pp. 75–101, doi: 10.4018/978-1-7998-9702-6.ch005.
- [44] Suliyanah et al., "A bibliometric analysis of minimum competency assessment research with VOS viewer related to the impact in physics education on 2019-2020," Journal of Physics: Conference Series, vol. 2110, no. 1, 2021, doi: 10.1088/1742-6596/2110/1/012022.
- [45] A. Bessi and E. Ferrara, "Social bots distort the 2016 U.S. Presidential election online discussion," *First Monday*, vol. 21, no. 11, 2016, doi: http://dx.doi.org/10.5210/fm.v21i11.7090.

- [46] J. Cheng, M. Bernstein, C. Danescu-Niculescu-Mizil, and J. Leskovec, "Anyone can become a troll: Causes of trolling behavior in online discussions," in *Proceedings of the 2017 ACM Conference on Computer Supported Cooperative Work and Social Computing*, 2017, pp. 1217–1230, doi: https://doi.org/10.1145/2998181.2998213.
- [47] I. Rowe, "Civility 2.0: A comparative analysis of incivility in online political discussion," *Information, Communication & Society*, vol. 18, no. 2, pp. 121–138, 2015, doi: https://doi.org/10.1080/1369118X.2014.940365.
- [48] X. Zhang and A. A. Ghorbani, "An overview of online fake news: Characterization, detection, and discussion," *Information Processing & Management*, vol. 57, no. 2, p. 102025, 2020, doi: https://doi.org/10.1016/j.ipm.2019.03.004.
- [49] C. Tan, V. Niculae, C. Danescu-Niculescu-Mizil, and L. Lee, "Winning arguments: Interaction dynamics and persuasion strategies in good-faith online discussions," in *Proceedings of the 25th International Conference on World Wide Web*, 2016, pp. 613–624, doi: https://doi.org/10.1145/2872427.2883081.
- [50] S. Valenzuela, Y. Kim, and H. Gil de Zúñiga, "Social networks that matter: Exploring the role of political discussion for online political participation," *International Journal of Public Opinion Research*, vol. 24, no. 2, pp. 163–184, 2012, doi: https://doi.org/10.1093/ijpor/edr037.
- [51] P. Weber, "Discussions in the comments section: Factors influencing participation and interactivity in online newspapers' reader comments," *New Media & Society*, vol. 16, no. 6, pp. 941–957, 2014, doi: https://doi.org/10.1177/1461444813495165.
- [52] J. Cheng, C. Danescu-Niculescu-Mizil, and J. Leskovec, "Antisocial behavior in online discussion communities," in *Proceedings* of the International AAAI Conference on Web and Social Media, 2015, vol. 9, no. 1, pp. 61–70, doi: https://doi.org/10.1609/icwsm.v9i1.14583.
- [53] M. Evans, L. Donelle, and L. Hume-Loveland, "Social support and online postpartum depression discussion groups: A content analysis," *Patient Education and Counseling*, vol. 87, no. 3, pp. 405–410, 2012, doi: https://doi.org/10.1016/j.pec.2011.09.011.
- [54] S. Joksimović, D. Gašević, V. Kovanović, B. E. Riecke, and M. Hatala, "Social presence in online discussions as a process predictor of academic performance," *Journal of Computer Assisted Learning*, vol. 31, no. 6, pp. 638–654, 2015, doi: https://doi.org/10.1111/jcal.12107.
- [55] C. Boonroungrut, W. P. Saroinsong, and N. Thamdee, "Research on students in covid-19 pandemic outbreaks: A bibliometric network analysis," *International Journal of Instruction*, vol. 15, no. 1, pp. 457–472, 2022, doi: 10.29333/iji.2022.15126a.
- [56] Y. C. Fan, T. H. Wang, and K. H. Wang, "Studying the effectiveness of an online argumentation model for improving undergraduate students' argumentation ability," *Journal of Computer Assisted Learning*, vol. 36, no. 4, pp. 526–539, 2020, doi: 10.1111/jcal.12420.
- [57] S. Oraby, L. Reed, R. Compton, E. Riloff, M. Walker, and S. Whittaker, "And That's A Fact: Distinguishing Factual and Emotional Argumentation in Online Dialogue," 2nd Workshop on Argumentation Mining, ArgMining 2015 at the 2015 Conference of the North American Chapter of the Association for Computational Linguistics: Human Language Technologies, NAACL-HLT 2015 - Proceedings, 2015, pp. 116–126, doi: 10.3115/v1/w15-0515.
- [58] L. Iandoli, I. Quinto, P. Spada, M. Klein, and R. Calabretta, "Supporting argumentation in online political debate: Evidence from an experiment of collective deliberation," *New Media and Society*, vol. 20, no. 4, pp. 1320–1341, 2018, doi: 10.1177/1461444817691509.
- [59] M. Dina, A. Via, Y. Berti, and R. T. Rini, "Guided inquiry model assisted HOTS-Based worksheet for critical thinking ability in online learning during pandemic covid-19," *Jurnal Bioedukatika*, vol. 10, no. 1, pp. 12–20, 2022, doi: https://doi.org/10.26555/bioedukatika.v10i1.21532.
- [60] A. G. Bernstein and C. Isaac, "Critical thinking criteria for evaluating online discussion," *International Journal for the Scholarship of Teaching and Learning*, vol. 12, no. 2, p. 11, 2018, doi: https://doi.org/10.20429/ijsotl.2018.120211.
- [61] J. Jumadi, R. Perdana, Riwayani, and D. Rosana, "The impact of problem-based learning with argument mapping and online laboratory on scientific argumentation skill," *International Journal of Evaluation and Research in Education (IJERE)*, vol. 10, no. 1, pp. 16–23, 2021, doi: 10.11591/ijere.v10i1.20593.
- [62] I. S. Isa, H. Abdullah, N. M. Kasim, N. A. Ismail, and Z. Faiza, "Open distance learning simulation-based virtual laboratory experiences during COVID-19 pandemic," *International Journal of Electrical and Computer Engineering (IJECE)*, vol. 12, no. 4, pp. 4042–4053, 2022, doi: 10.11591/ijece.v12i4.pp4042-4053.
- [63] O. Chamorro-Atalaya et al., "Teaching through virtual tools and its effect on the perception of student satisfaction," Indonesian Journal of Electrical Engineering and Computer Science (IJEECS), vol. 26, no. 3, pp. 1599–1606, 2022, doi: 10.11591/ijeecs.v26.i3.pp1599-1606.
- [64] K. Iordanou and C. P. Constantinou, "Developing pre-service teachers' evidence-based argumentation skills on socio-scientific issues," *Learning and Instruction*, vol. 34, pp. 42–57, 2014, doi: https://doi.org/10.1016/j.learninstruc.2014.07.004.
- [65] E. M. Nussbaum, "Collaborative discourse, argumentation, and learning: Preface and literature review," *Contemporary Educational Psychology*, vol. 33, no. 3, pp. 345–359, 2008.
- [66] K. Miller, S. Zyto, D. Karger, J. Yoo, and E. Mazur, "Analysis of student engagement in an online annotation system in the context of a flipped introductory physics class," *Physical Review Physics Education Research*, vol. 12, no. 2, pp. 1–12, 2016, doi: 10.1103/PhysRevPhysEducRes.12.020143.
- [67] G. Kortemeyer, "Work Habits of Students in Traditional and Online Sections of an Introductory Physics Course: A Case Study," *Journal of Science Education and Technology*, vol. 25, no. 5, pp. 697–703, 2016, doi: 10.1007/s10956-016-9624-6.
- [68] M. Y. Khlopov, "Virtual Institute of Astroparticle Physics in Online Discussion of Physics Beyond the Standard Model," BLED Workshops in Physics, vol. 14, no. 2, pp. 223–231, 2013.
- [69] H. Safitri, I. Hamidah, and W. Setiawan, "The preliminary study of learning interaction in physics concepts for developing elearning to promote students' critical thinking," *Journal of Physics: Conference Series*, vol. 1157, no. 3, 2019, doi: 10.1088/1742-6596/1157/3/032054.
- [70] P. Kelley, A. Gavrin, and R. S. Lindell, "Text Mining Online Discussions in an Introductory Physics Course," *Physics Education Research Conference 2017*, 2018, pp. 216–219, doi: 10.1119/perc.2017.pr.049.

# **BIOGRAPHIES OF AUTHORS**



Setyo Admoko 💿 🕺 🖾 🗘 is a student at Doctoral Program of Science Education, Universitas Negeri Surabaya, Lidah Wetan Street, Surabaya, East Java, 60213, Indonesia. He can be contacted at email: setyoadmoko@unesa.ac.id.



**Eka Putri Dian Nata Sari**  Kati Sari **Example 1** is the third-year undergraduate student in the Department of Physics, Faculty of Mathematics and Natural Sciences, Universitas Negeri Surabaya, Ketintang Street, Surabaya, East Java, 60231, Indonesia. She can be contacted at email: eka.19053@mhs.unesa.ac.id.



**Eko Hariyono (D) S (S)** is a lecturer at Doctoral Program of Science Education, Universitas Negeri Surabaya, Lidah Wetan Street, Surabaya, East Java, 60213, Indonesia. He can be contacted at email: ekohariyono@unesa.ac.id.



**Madlazim (D) S (S)** is a professor and lecturer at Doctoral Program of Science Education, Universitas Negeri Surabaya, Lidah Wetan Street, Surabaya, East Java, 60213, Indonesia. He can be contacted at email: madlazim@unesa.ac.id.